

Product Data Sheet GW20518

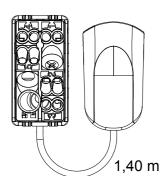
SYSTEM WHITE - Domestic range



The range includes commands, socket- outlets, protection, indicators, connectors and devices for the control, safety and comfort of your home.

| | 1 | T | |
|--|----|---|--|
| | ۰. | | |
| | | | |
| | | | |

| Category | Push-button | Button key | With pull-cord |
|---|------------------------------|--|--------------------------------|
| Symbol | - | Colour | White |
| Description | 2P NO - 10A | Voltage | 250 V ac |
| Signalling unit | - | Standard | EN 60669-1 |
| Resistance at test voltage | 2000 V at 50 Hz for 1 minute | Insulation resistance | > 5 MOhm |
| Wiring terminals | With screw | Prolonged operation switch (no.of position changes) | 40.000 at In 250 V ac cosφ=0,6 |
| Thermo-pressure with ball | 125 °C | Glow Wire Test | 850 °C |
| Terminal grip on cable traction | > 50 N | Terminal tightening capacity stranded cables (mm ²) | min. 0,75 - max. 2x4 |
| Terminal tightening capacity solid cables (mm²) | min. 0,5 - max. 2x2,5 | No. SYSTEM modules | 1 |
| Material | Technopolymer | Electrocod | 0130 |

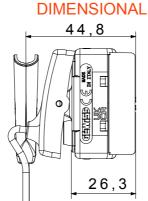


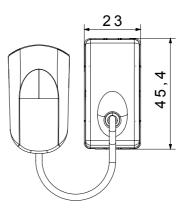
TECHNICAL SYMBOLOGY



STANDARDS/APPROVALS







www.gewiss.com sat@gewiss.com Last update 01/11/2024